

1.5A, 50V - 1000V Fast Recovery Surface Mount Rectifier

FEATURES

- Glass passivated chip junction
- Ideal for automated placement
- Fast switching for high efficiency
- Moisture sensitivity level: level 1, per J-STD-020
- RoHS Compliant
- Halogen-free

APPLICATIONS

- DC to DC converter
- Switching mode converters and inverters
- Lighting application
- Snubber
- General purpose

MECHANICAL DATA

- Case: DO-214AC (SMA)
- Molding compound meets UL 94V-0 flammability rating
- Terminal: Matte tin plated leads, solderable per J-STD-002
- Meet JESD 201 class 2 whisker test
- Polarity: Indicated by cathode band
- Weight: 0.060g (approximately)

KEY PARAMETERS					
PARAMETER	VALUE	UNIT			
lf	1.5	А			
V _{RRM}	50 - 1000	V			
IFSM	50	А			
T _{J MAX}	175	°C			
Package	DO-214AC (SMA)				
Configuration	Single die				





DO-214AC (SMA)



ABSOLUTE MAXIMUM RATINGS ($T_A = 25^{\circ}C$ unless otherwise noted)									
PARAMETER	SYMBOL	RS 2AA	RS 2BA	RS 2DA	RS 2GA	RS 2JA	RS 2KA	RS 2MA	UNIT
Marking code on the device		RS 2AA	RS 2BA	RS 2DA	RS 2GA	RS 2JA	RS 2KA	RS 2MA	
Repetitive peak reverse voltage	V _{RRM}	50	100	200	400	600	800	1000	V
Reverse voltage, total rms value	V _{R(RMS)}	35	70	140	280	420	560	700	V
Forward current	lF	1.5					Α		
Peak forward surge current, 8.3ms single half sine wave superimposed on rated load	Ifsm	50					A		
Junction temperature	TJ	- 55 to +175					°C		
Storage temperature	T _{STG}	- 55 to +175					°C		



THERMAL PERFORMANCE						
PARAMETER	SYMBOL	ТҮР	UNIT			
Junction-to-lead thermal resistance	R _{⊖JL}	18	°C/W			
Junction-to-ambient thermal resistance	Reja	55	°C/W			

ELECTRICAL SPECIFICATIONS (T _A = 25°C unless otherwise noted)						
PARAMETER		CONDITIONS	SYMBOL	ТҮР	MAX	UNIT
Forward voltage ⁽¹⁾		I _F = 1.5A, T _J = 25°C	VF	-	1.3	V
Reverse current @ rated $V_R^{(2)}$		T _J = 25°C	1-	-	5	μA
		T _J = 125°C	- I _R	-	200	μA
Junction capacitance		1MHz, V _R = 4.0V	CJ	50	-	pF
Reverse recovery time	RS2AA RS2BA RS2DA RS2GA	I _F = 0.5A, I _R = 1.0A,	I.0A, t _{rr}	-	150	ns
	RS2JA	Irr = 0.25A		-	250	ns
	RS2KA RS2MA			-	500	ns

Notes:

- 1. Pulse test with PW = 0.3ms
- 2. Pulse test with PW = 30ms

ORDERING INFORMATION						
ORDERING CODE ⁽¹⁾	PACKAGE	PACKING				
RS2xA	DO-214AC (SMA)	7,500 / Tape & Reel				

Notes:

1. "x" defines voltage from 50V(RS2AA) to 1000V(RS2MA)



CHARACTERISTICS CURVES

 $(T_A = 25^{\circ}C \text{ unless otherwise noted})$

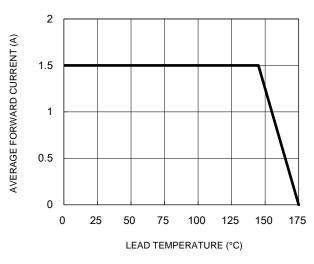


Fig.1 Forward Current Derating Curve

Fig.3 Typical Reverse Characteristics

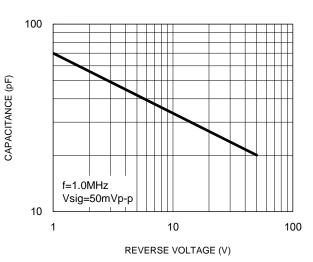


Fig.4 Typical Forward Characteristics

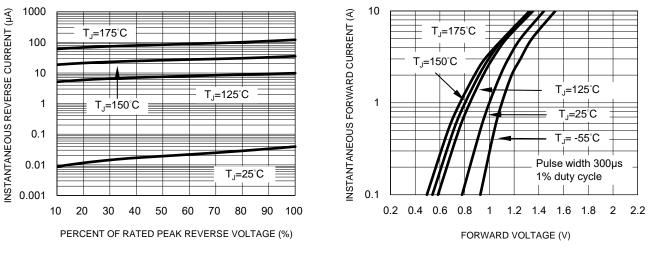
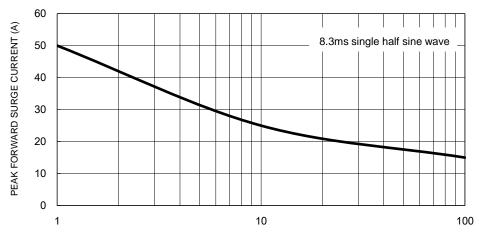


Fig.5 Maximum Non-Repetitive Forward Surge Current



NUMBER OF CYCLES AT 60 Hz

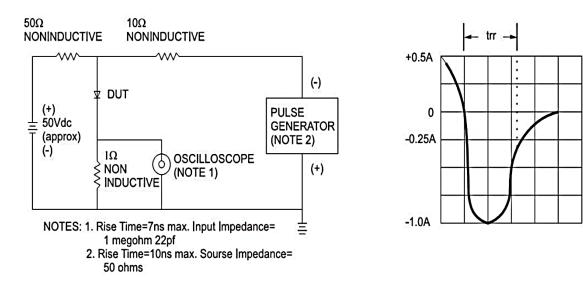
Fig.2 Typical Junction Capacitance



CHARACTERISTICS CURVES

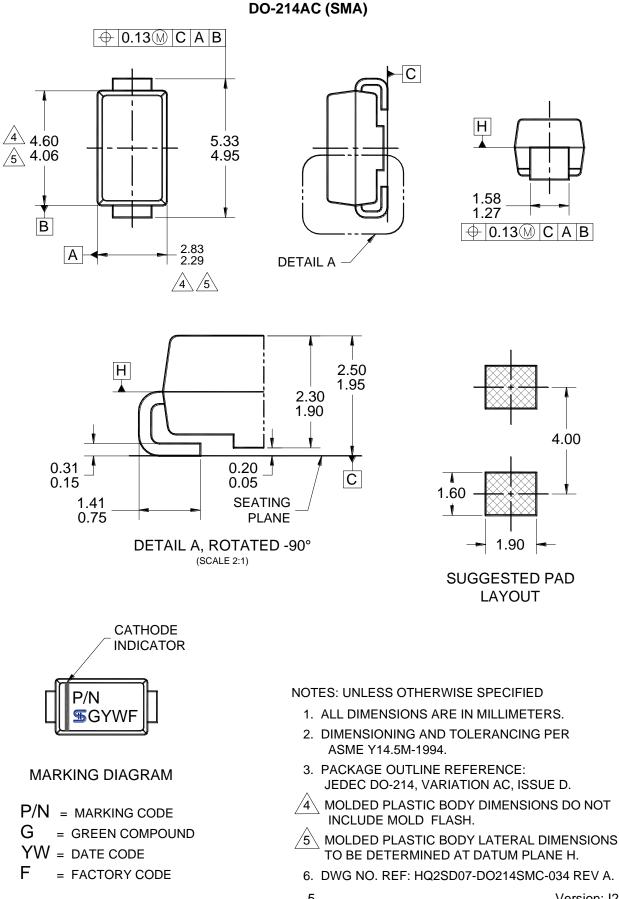
 $(T_A = 25^{\circ}C \text{ unless otherwise noted})$

Fig.6 Reverse Recovery Time Characteristic And Test Circuit Diagram





PACKAGE OUTLINE DIMENSIONS



5



Taiwan Semiconductor

Notice

Specifications of the products displayed herein are subject to change without notice. TSC or anyone on its behalf, assumes no responsibility or liability for any errors or inaccuracies.

Purchasers are solely responsible for the choice, selection, and use of TSC products and TSC assumes no liability for application assistance or the design of Purchasers' products.

Information contained herein is intended to provide a product description only. No license, express or implied, to any intellectual property rights is granted by this document. Except as provided in TSC's terms and conditions of sale for such products, TSC assumes no liability whatsoever, and disclaims any express or implied warranty, relating to sale and/or use of TSC products including liability or warranties relating to fitness for a particular purpose, merchantability, or infringement of any patent, copyright, or other intellectual property right.

The products shown herein are not designed for use in medical, life-saving, or life-sustaining applications. Customers using or selling these products for use in such applications do so at their own risk and agree to fully indemnify TSC for any damages resulting from such improper use or sale.